Product information

Exe Mixer Range

Thermostatic Mixer Shower







Bar Mixer Shower with Lever UNEXTHBMINC



Bar Mixer Shower **UNEXTHBM**



Bath Shower Mixer with Lever with hose, wall holder and handset **UNEXBSMINC**



Bath Shower Mixer with hose, wall holder and handset **UNEXBSM**

Features:

- Separate temperature and flow controls
- Push button temperature override (Bar mixers only)
- All water pressure systems
- 3 spray pattern shower head
- 150 pipe inlet centres (mm) Bar mixer
- 180 pipe inlet centres (mm) Bath shower mixer
- 5 year guarantee
- WRAS Approval (on valves only)



Specification:

	Bar Mixer	Bath Shower Mixer
Temperature Control	Thermostatic	Manual
Inlet Fittings	n/a	Metal Back Nuts
Inlet Connection	3/4" flat face union	3/4" BSP male
Outlet Connection	1/2" BSP male	1/2" BSP male
Maximum Running Pressure*	5 bar	5 bar
Minimum Running Pressure*	0.1 bar	0.2 bar
Flow Rate (min pressure)	5 l/min	15 l/min Bath fill
Flow Rate 3 bar	30 l/min	90 l/min Bath fill

*A minimum flow rate of 8 l/min is required from each inlet pipe at the specified pressure - check before fitting the mixer valve



Product information

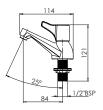
Exe Tap Range





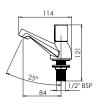


Basin Tap Pair with Lever



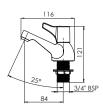


Basin Tap Pair UNEXTPBAS



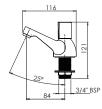


Bath Tap Pair with Lever





Bath Tap Pair UNEXTPBTH



Features:

- Robust bathroom products with ceramic disc flow controls and suitable for all types of systems
- Ideal choice for direct replacement of old taps & showers, minimising down time and offering peace of mind
- Available with standard or lever controls to suit the particular needs of the household/tenants





- Suitable for all types of hot water systems
- Good flow rates, even on a gravity system
- Durable design including ceramic disc flow control
- Lever handle option is easy to grip and turn
- Contemporary twist on a classic design
- Co-ordinating chrome indices with etched H & C
- Metal backnuts for secure fixing

