FARMHOUSE FIRE CLAY CERAMIC BELFAST SINK

CFBL595WH90/



Size: 595 x 455 mm

RANGEMASTER SINKS & TAPS

Material	Fire clay Ceramic
Material Gauge	
Material Finish Bowl	
Material Finish Drainer	
Drainer Position	
Overall Length (mm)	595
Overall Width (mm)	455
Main Bowl Length (mm)	535
Main Bowl Width (mm)	395
Main Bowl Depth (mm)	222
Second Bowl Length (mm)	-
Second Bowl Width (mm)	-
Second Bowl Depth (mm)	-
Tap hole Size (mm)	
Waste Size (mm)	1 x 90
Waste Kit	Included with sink (1 x 90mm BSW & overflow kit)
Min. Base Unit (mm)	600
Cutout Size Length (mm)	
Cutout Size Width (mm)	
Warranty Sinks (years)	0
Product Code	CFBL595WH90/
Barcode	5015834063188

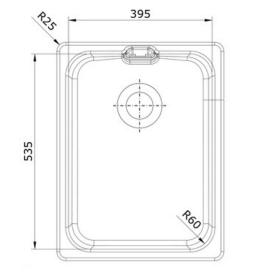
Date of download: May 22, 2025

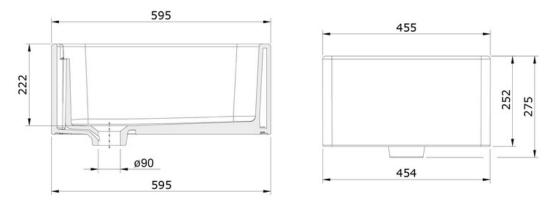
AGA Rangemaster continuously seeks improvements in specification, design and production of products and thus, alterations take place periodically. Whilst every effort is made to produce up-to date resources, the information included here is intended as a guide. Always refer to the product's installation instructions when fitting, installation work should be completed a professional tradesman.

FARMHOUSE FIRE CLAY CERAMIC BELFAST SINK

CFBL595WH90/

Technical Drawing





NB: Due to manufacturing processes this sink may have a +/- 5mm tolerance on the measurements.

Date of download: May 22, 2025

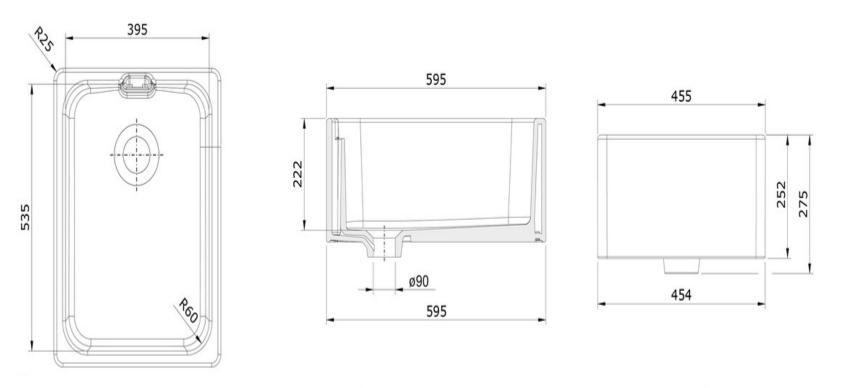
AGA Rangemaster continuously seeks improvements in specification, design and production of products and thus, alterations take place periodically. Whilst every effort is made to produce up-to date resources, the information included here is intended as a guide. Always refer to the product's installation instructions when fitting, installation work should be completed a professional tradesman.

FARMHOUSE FIRE CLAY CERAMIC BELFAST SINK

CFBL595WH90/

Cut Out Template

Dimensions in mm. Not to scale.



NB: Due to manufacturing processes this sink may have a +/- 5mm tolerance on the measurements.

Date of download: May 22, 2025

AGA Rangemaster continuously seeks improvements in specification, design and production of products and thus, alterations take place periodically. Whilst every effort is made to produce up-to date resources, the information included here is intended as a guide. Always refer to the product's installation instructions when fitting, installation work should be completed a professional tradesman.