

FLEXIBLE HOSE

1540.274 & 1540.275

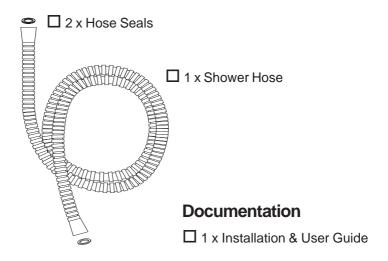
Accessory Pack

Installation

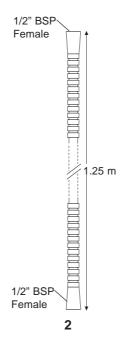
THESE INSTRUCTIONS ARE TO BE LEFT WITH THE USER

Pack Contents Checklist

Tick the appropriate box to familiarise yourself with the part names and to confirm that the parts are included.



Dimensions



Installation

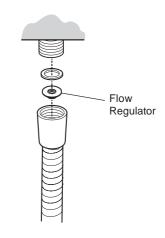
Caution! When you detach the existing shower hose, it may be full of water.

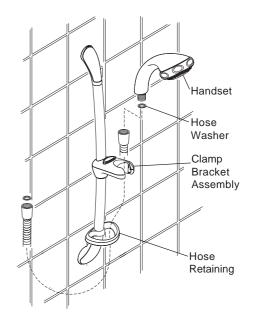
- 1. Unscrew the existing shower hose from the shower control outlet.
- 2. Separate the shower head from the existing shower hose.
- Screw the Mira shower hose onto the outlet of the shower control. Make sure that the hose washer is fitted.

Caution! Do not overtighten the hose.

Note! If necessary, a 9 l/min flow regulator can be fitted under the hose washer. The flow regulator is available as an accessory – contact Customer Services.

- 4. Pass the hose through the hose retaining ring and screw the remaining end of the hose onto the handset. Make sure that the hose washer is fitted.
- **5.** Place the handset in the clamp bracket assembly.





Customer Service

Guarantee (Accessories)

Mira Showers guarantees this product against any defect of England, Scotland & Wales materials or workmanship for one year from the date of purchase.

Within the guarantee period we will resolve defects, free of charge, by repair or replacement as we may choose.

Not covered by this quarantee:

- Damage or defects arising from incorrect installation, improper use or lack of maintenance, including build-up of limescale.
- Damage or defects if the product is taken apart, repaired or modified by any person not authorised by Mira Showers or our approved agents.

Proof of Purchase will be required to support any guarantee

This guarantee is in addition to your statutory and other legal Post: rights.

Our Customer Services Team is comprehensively trained to provide every assistance you may need: help and advice, spare parts or a service visit.

As part of our quality and training programme calls may be recorded or monitored.

Spare Parts

We maintain an extensive stock of spares, which can be purchased from approved stockists or merchants (locations on request) or direct from Customer Services.

Spares direct will normally be despatched within two working days. Payment can be made by Visa or Mastercard at the time of ordering. Should payment by cheque be preferred a pro-forma invoice will be sent.

Note! In the interests of safety, spares requiring exposure to mains voltages can only be sent to competent persons.

Service

Our Service Force is available to provide a quality service at a reasonable cost. You will have the assurance of a Mira trained engineer/agent, genuine Mira spares - and a 12 month guarantee on the repair.

To contact us

Mira Showers Customer Services

Telephone: 0870 241 0888

8:30 am to 5:00 pm Working days (4:30 pm Friday)

8:30 am to 12.30 pm Saturday

E-mail: technical@mirashowers.com Fax: 01242 282595

By Post: Cromwell Road Cheltenham

Gloucester GL52 5EP

Northern Ireland

Wm H Leech & Son Ltd

Telephone: 028 9044 9257 - Mon to Fri 9 am-5pm

Fax: 028 9044 9234 - 24 hours Maryland Industrial Estate Ballygowan Road

Moneyreagh, Co Down

BT23 6BL

Republic of Ireland Modern Plant Ltd

Telephone: Dublin 01 4591344 - Mon to Fri 9am to 5pm

Dublin 01 4592329 - 24 hours Fax:

Post: Otter House Naas Road

Clondalkin Dublin 22

Mira Showers Kohler Mira Ltd Cromwell Road. Cheltenham GL52 5EP. www.mirashowers.com

Mira is a registered trade mark. The company reserves the right to alter product specifications without notice.





Check out our full range of Showers

Digital Showers
Mixer Showers
WIINEL SHOWERS
Power Showers
Smart Showers

Shower Towers

Electric Showers

From Top Shower Brands

Mira Showers

Aqualisa Showers

Triton Showers

Gainsborough Showers

Shower Pumps can upgrade your showering experience even more

Stuart Turner Shower Pumps

Salamander Shower Pumps

Grundfos Shower Pumps

