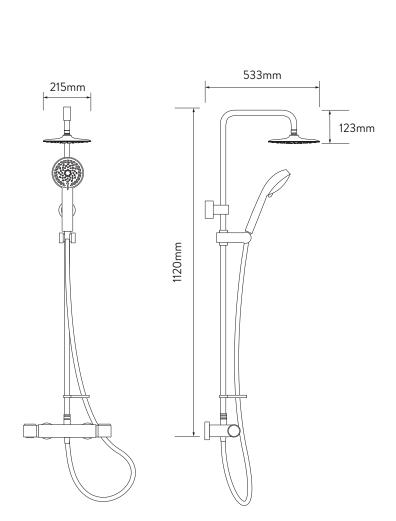
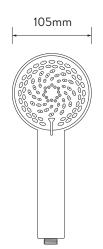
# AQUALISA MIDAS™ 110 SHOWER COLUMN MIXER

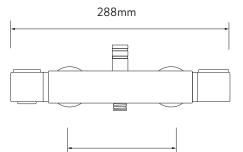
WITH ADJUSTABLE HEAD AND FIXED DRENCHER - HP/COMBI

#### DIMENSIONAL DRAWINGS

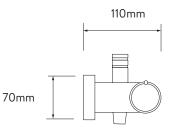




.....



150mm



\*Pipe centres can be adjusted between 130mm-170mm using supplied elbows



# AQUALISA MIDAS™ 110 SHOWER COLUMN MIXER

#### MD110SC

## WITH ADJUSTABLE HEAD AND FIXED DRENCHER - HP/COMBI

#### TECHNICAL SPECIFICATIONS

Minimum pressure requirements	1.0 bar
Maximum pressure requirements	10 bar
Inlet fitting connections	3/4" BSP
Inlet supply positions	Hot/left, cold/right (as viewed from front)
Outlet connections	1/2" BSP (Hose outlet only)
Valve inlet centres	150mm Pipe centres can be adjusted between 130 - 170mm using the elbows supplied
Supply temperature	5 - 20°C Cold Supply
	55 - 65°C Hot Supply
Materials	Brass
	Metal and plastic
Water system	Boosted gravity
	Combi and balanced High Pressure systems
Features	Thermosafe
	Safe touch
	105mm, 4 spray patterns
Colour	Chrome
Approvals	WRAS Approval pending
Guarantee period	Valve - 5 years
	Shower head and kit - 2 years

.....

### **Check out our full range of Showers**

- Electric Showers Digital Showers Mixer Showers Power Showers Smart Showers
- Shower Towers

## From Top Shower Brands

Mira Showers Aqualisa Showers Triton Showers

Gainsborough Showers

### Shower Pumps can upgrade your showering experience even more

Stuart Turner Shower Pumps Salamander Shower Pumps Grundfos Shower Pumps

