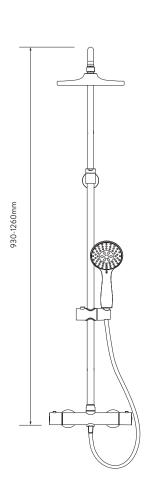
AQUALISA

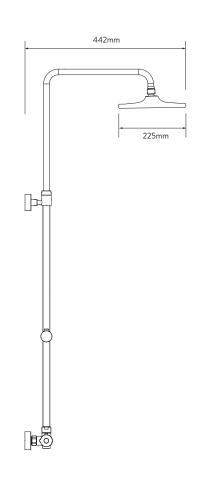
DECO™ ROUND DUAL OUTLET - MATT BLACK

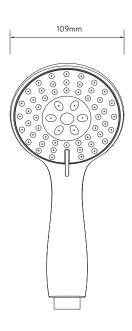


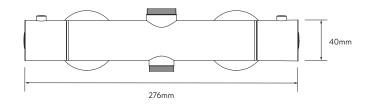
HP/COMBI

DIMENSIONAL DRAWINGS









AQUALISA DECO™ ROUND DUAL OUTLET - MATT BLACK



	Н	ΙP	/C	OI	M	В	l
--	---	----	----	----	---	---	---

.....

TECHNICAL SPECIFICATIONS

Minimum pressure requirements	1 Bar	
Maximum pressure requirements	5 Bar	
Inlet fitting connections	3/4" Threaded	
Rear inlet supply positions	Hot/left, cold/right (as viewed from the front)	
Hose connection	1/2" Thread	
Valve inlet centres	150mm centres	
Supply temperature	Hot Water Maximum: 65°C. Cold Water Minimum: 5°C	
Water system	Combination boiler, balanced high pressure and gravity boosted (pumped) systems	
	Separate temperature control with override button for extra safety	
	Cool touch plastic valve with matt black coated stainless steel casing	
	Flow control with integral diverter to switch between shower heads	
	Includes Easy fit bar valve fixing kit	
Features	Soft rub shower head nozzles for easy cleaning	
	Adjustable head: 3 spray patterns. Drencher head: single mode	
	Height adjustable telescopic shower column 930 - 1260mm (see dimensional drawing)	
	225mm drencher head, 109mm adjustable head	
	1.5m matt black coated stainless steel hose	
Colour	Matt Black	
Currentee period	Valve - 5 years (if the product is registered)	
Guarantee period	Shower head and kit - 2 years	

Check out our full range of Showers

Digital Showers
Mixer Showers
Power Showers
Smart Showers

Shower Towers

Electric Showers

From Top Shower Brands

Mira Showers

Aqualisa Showers

Triton Showers

Gainsborough Showers

Shower Pumps can upgrade your showering experience even more

Stuart Turner Shower Pumps

Salamander Shower Pumps

Grundfos Shower Pumps

